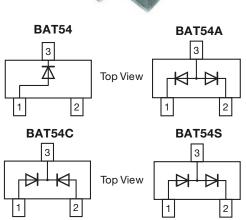


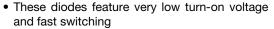
Vishay Semiconductors

Small Signal Schottky Diodes, Single and Dual





FEATURES





• These devices are protected by a PN junction guard ring against excessive voltage, such as electrostatic discharges



AEC-Q101 qualified

- Base P/N-E3 RoHS-compliant, commercial grade
- Base P/N-HE3 RoHS-compliant, AEC-Q101 qualified
- · Material categorization: For definitions of compliance please see www.vishay.com/doc?99912

MECHANICAL DATA

Case: SOT-23

Weight: approx. 8.8 mg Packaging codes/options:

18/10K per 13" reel (8 mm tape), 10K/box 08/3K per 7" reel (8 mm tape), 15K/box

PARTS TABLE					
PART	ORDERING CODE	INTERNAL CONSTRUCTION	TYPE MARKING	REMARKS	
BAT54	BAT54-E3-08 or BAT54-E3-18	Single diode	L4		
	BAT54-HE3-08 or BAT54-HE3-18	Sirigle diode	L 4	Tape and reel	
BAT54A	BAT54A-E3-08 or BAT54A-E3-18	Dual diodes common anode	L42		
	BAT54A-HE3-08 or BAT54A-HE3-18	Dual diodes confinion anode	L42		
BAT54C	BAT54C-E3-08 or BAT54C-E3-18	Dual diodes common cathode	L43		
	BAT54C-HE3-08 or BAT54C-HE3-18	Dual diodes common cathode	L43	<u> </u>	
BAT54S	BAT54S-E3-08 or BAT54S-E3-18	Dual diodes serial	L44		
	BAT54S-HE3-08 or BAT54S-HE3-18	Dual diodes serial	L 44		

ABSOLUTE MAXIMUM RATINGS (T _{amb} = 25 °C, unless otherwise specified)						
PARAMETER	TEST CONDITION	SYMBOL	VALUE	UNIT		
Repetitive peak reverse voltage		V _{RRM}	30	V		
Forward continuous current (1)		I _F	200	mA		
Repetitive peak forward current (1)		I _{FRM}	300	mA		
Surge forward current (1)	t _p < 1 s	I _{FSM}	600	mA		
Repetitive peak forward current		P _{tot}	230	mW		

⁽¹⁾ Device on fiberglass substrate, see layout on next page

THERMAL CHARACTERISTICS (T _{amb} = 25 °C, unless otherwise specified)					
PARAMETER	TEST CONDITION	SYMBOL	VALUE	UNIT	
Thermal resistance junction to ambient air	Device on fiberglass substrate, see layout on next page	R _{thJA}	430	K/W	
Junction temperature		T _j	125	°C	
Storage temperature range		T _{stg}	- 65 to + 150	°C	
Operating temperature range		T _{op}	- 55 to + 125	°C	



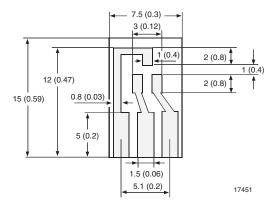
www.vishay.com

Vishay Semiconductors

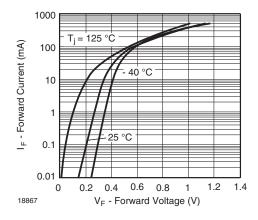
ELECTRICAL CHARACTERISTICS (T _{amb} = 25 °C, unless otherwise specified)						
PARAMETER	TEST CONDITION	SYMBOL	MIN.	TYP.	MAX.	UNIT
Reserve breakdown voltage	I _R = 100 μA (pulsed)	V _(BR)	30			V
Leakage current	Pulsed test t_p < 300 μ s, δ <2 % at V_R = 25 V	I _R			2	μΑ
	I_F = 0.1 mA, t_p < 300 μ s, δ < 2 %	V _F			240	mV
	I_F = 1 mA, t_p < 300 μ s, δ < 2 %	V _F			320	mV
Forward voltage	I_F = 10 mA, t_p < 300 μ s, δ < 2 %	V_{F}			400	mV
	I_F = 30 mA, t_p < 300 μ s, δ < 2 %	V _F			500	mV
	I_F = 100 mA, t_p < 300 $\mu s,\delta$ < 2 $\%$	V _F			800	mV
Diode capacitance	V _R = 1 V, f = 1 MHz	C _D			10	pF
Reserve recovery time	I_F = 10 mA to I_R = 10 mA, I_R = 1 mA, R_L = 100 Ω	t _{rr}			5	ns

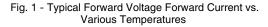
LAYOUT FOR R_{thJA} TEST

Thickness: Fiberglas 15 mm (0.059") Copper leads 0.3 mm (0.012")



TYPICAL CHARACTERISTICS (T_{amb} = 25 °C, unless otherwise specified)





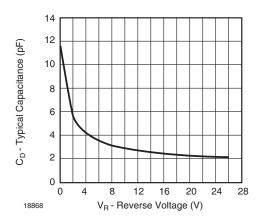


Fig. 2 - Diode Capacitance vs. Reverse Voltage V_{R}

Vishay Semiconductors

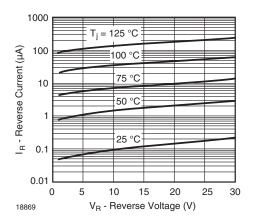
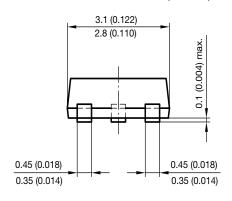
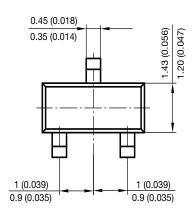


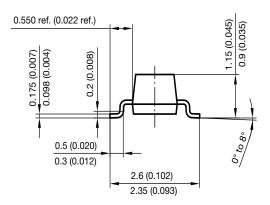
Fig. 3 - Typical Variation of Reverse Current vs. Various Temperatures

PACKAGE DIMENSIONS in millimeters (inches): SOT-23

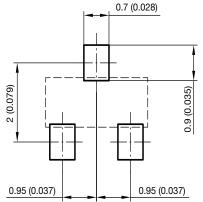




Document no.: 6.541-5014.01-4 Rev. 8 - Date: 23.Sept.2009 17418









Legal Disclaimer Notice

Vishay

Disclaimer

ALL PRODUCT, PRODUCT SPECIFICATIONS AND DATA ARE SUBJECT TO CHANGE WITHOUT NOTICE TO IMPROVE RELIABILITY, FUNCTION OR DESIGN OR OTHERWISE.

Vishay Intertechnology, Inc., its affiliates, agents, and employees, and all persons acting on its or their behalf (collectively, "Vishay"), disclaim any and all liability for any errors, inaccuracies or incompleteness contained in any datasheet or in any other disclosure relating to any product.

Vishay makes no warranty, representation or guarantee regarding the suitability of the products for any particular purpose or the continuing production of any product. To the maximum extent permitted by applicable law, Vishay disclaims (i) any and all liability arising out of the application or use of any product, (ii) any and all liability, including without limitation special, consequential or incidental damages, and (iii) any and all implied warranties, including warranties of fitness for particular purpose, non-infringement and merchantability.

Statements regarding the suitability of products for certain types of applications are based on Vishay's knowledge of typical requirements that are often placed on Vishay products in generic applications. Such statements are not binding statements about the suitability of products for a particular application. It is the customer's responsibility to validate that a particular product with the properties described in the product specification is suitable for use in a particular application. Parameters provided in datasheets and/or specifications may vary in different applications and performance may vary over time. All operating parameters, including typical parameters, must be validated for each customer application by the customer's technical experts. Product specifications do not expand or otherwise modify Vishay's terms and conditions of purchase, including but not limited to the warranty expressed therein.

Except as expressly indicated in writing, Vishay products are not designed for use in medical, life-saving, or life-sustaining applications or for any other application in which the failure of the Vishay product could result in personal injury or death. Customers using or selling Vishay products not expressly indicated for use in such applications do so at their own risk. Please contact authorized Vishay personnel to obtain written terms and conditions regarding products designed for such applications.

No license, express or implied, by estoppel or otherwise, to any intellectual property rights is granted by this document or by any conduct of Vishay. Product names and markings noted herein may be trademarks of their respective owners.

Material Category Policy

Vishay Intertechnology, Inc. hereby certifies that all its products that are identified as RoHS-Compliant fulfill the definitions and restrictions defined under Directive 2011/65/EU of The European Parliament and of the Council of June 8, 2011 on the restriction of the use of certain hazardous substances in electrical and electronic equipment (EEE) - recast, unless otherwise specified as non-compliant.

Please note that some Vishay documentation may still make reference to RoHS Directive 2002/95/EC. We confirm that all the products identified as being compliant to Directive 2002/95/EC conform to Directive 2011/65/EU.

Vishay Intertechnology, Inc. hereby certifies that all its products that are identified as Halogen-Free follow Halogen-Free requirements as per JEDEC JS709A standards. Please note that some Vishay documentation may still make reference to the IEC 61249-2-21 definition. We confirm that all the products identified as being compliant to IEC 61249-2-21 conform to JEDEC JS709A standards.

Revision: 02-Oct-12 Document Number: 91000

www.s-manuals.com